HellermannTyton

Broadband Connectivity



Technical Data Sheet

Customer Wall Box (CWB)

Application/Product Description

The Customer Wall Box (CWB) has been designed as a Building Entry Point (BEP) to provide a fibre termination and demarcation point external to the connected premise in a Fibre to the Home (FTTH) network.

The CWB is an IP54/IK07 rated enclosure manufactured from UV Stable Polycarbonate. The enclosure is fitted with a tamper-proof lock and a 55 x 15mm inset position on the front cover that allows for a customer logo to be moulded.

The closure has a total of 8 entry points, 6 in the bottom and 2 in the rear, which will manage cable/ducts up to a maximum diameter of 8mm.

Mechanical fixing is provided to secure all incoming/outgoing cables/ blown fibre ducts and to provide strain relief where necessary.

A fibre storage module allows for the management and storage of up to 30m of a blowable fibre unit (nominal diameter 1.2mm) or 10m of aerial drop cable (nominal diameter 3mm).

A dedicated customer drop tray houses a maximum of 2 x LC Duplex or SC Simplex adaptors and has been specifically moulded to secure 3A splices.

Two types of seals are available for different cable OD (3.0-8.0mm seal and 10.0mm seal).

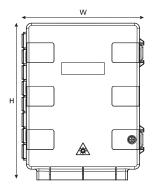
Technical Data

| Dimensions (mm) | Н | W | D |
|----------------------------|-------------------------------|-----|----|
| | 198 | 154 | 44 |
| Maximum number of adaptors | 2 LC Duplex or 2 SC Simplex | | |
| Splice Type | 3A only | | |
| Splice Capacity | 4 | | |
| Housing material | UV Stable Polycarbonate | | |
| Colour | Light Grey (RAL 7040) / Black | | |

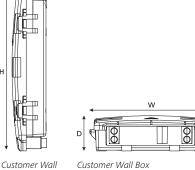
| Part Number | Adaptor Type | Colour | UNS |
|-------------|------------------|--------------------------|-----------|
| CWB-GY | CWB-GY CWB-BK | Light Grey (RAL 7040) | 857-02422 |
| CWB-BK | | Black | 857-02421 |

Н


Technical Diagrams



Customer Wall Box (front view).



Customer Wall Customer Wall Box Box (side view). (bottom view).



Customer Wall Box in Grey (open, tray on).





Customer Wall Box in Black (closed).

Customer Wall Box in Grey (open).

Features and Benefits:

- Maximum 4 Customer Connections
- 6 Entry/Exit Ports at the base max. 8mm
- 2 Entry/Exit Ports at the rear max. 6.4mm
- 2 x LC Duplex/SC Simplex Adaptors
- Up to 4 x 3A splices
- IP54
- Storage for excess fibre
- Tamper-proof



4

Customer Wall Box

(open view).

Further information and datasheets at www.htdata.co.uk/products



Technical Data Sheet

Associated Products




Aerial Fibre Node (AFN) 32 Way with LC/APC QD Adaptors



Corridor Cable 4,8 or 12 Fibres

Fibre Facade Enclosure (FFE) 12 Way LC/APC SX Adaptor



Faint Fibre Outlet (FFO) SC/APC SX Adaptor



3mm Aerial Drop Cable Up to 80 Metres



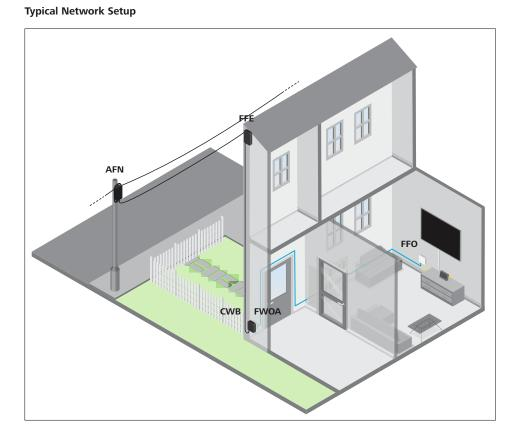
Fibre Wall Outlet (FWOA) SC/APC SX Adaptors



4.8mm Ruggedised Cable 1,2 or 4 Fibres



Pre-terminated FWOA LC/APC DX Adaptor



2

